QUARTZITE **DESIGN** PROJECT

PORCELAIN PERFORMANCE DATA

COLORED BODY PORCELAIN PAVERS - Rectified Monocaliber

PHYSICAL PROPERTIES	TEST ASTM	NORTH AMERICAN STANDARD A137.3*	RESULTS	
Water absorption *	C373	≤ 0.5%	COMPLY WITH ANSI A137.3	
DCOF Average dynamic coefficient of friction **	ANSI A.326.3	As reported	EW - Exterior, Wet	
	EN 16165 (EX DIN 51097)		A+B+C	
Skid Resistance	EN 16165 (EX DIN 51130)	-	R11	
Resistance to freeze/thaw cycling *	C1026	As reported	RESISTANT	
Resistance to thermal shock	C484	As reported	RESISTANT	
Warpage (edge)	C485	Warpage \pm 0.4% or \pm 0.05 in	COMPLY WITH ANSI A137.3	
Warpage (diagonal)	C485	Warpage ± 0.4% or ± 0.07 in COMPLY WITH ANSI A		
^⁴ ↓ ^⁴ Wedging	C502	± 0.25% or ± 0.03 in	COMPLY WITH ANSI A137.3	
Chemical resistance	C650	As reported	UNAFFECTED	
Resistance to stain	C1378	As reported	UNAFFECTED	
Thickness	C499	Range: 0.04 in	COMPLY WITH ANSI A137.3	
Breaking strength	C1505	2000 lbf	COMPLY WITH ANSI A137.3	
Module of Rupture	C1505	5000 psi	COMPLY WITH ANSI A137.3	

Average values referred to our production and related to the matt finish of the product.

** As far as values relating to the matt finish of the product and to tests carried out by certified external laboratories whose results are available upon request at Headoffice, we are willing to check the lot you are interested in purchasing.

- Be sure to use pavers belonging to the same caliber.
- Test results are available on request.
- The information provided can be subject to change. Please refer to outdoor.landmarkceramics.com for the latest, most accurate and up-to-date information.

For further details about product in 20mm thickness and in particular for recommendations, instructions and restrictions of use and installation, please refer to the Frontier20 catalog or visit the website **outdoor.landmarkceramics.com**





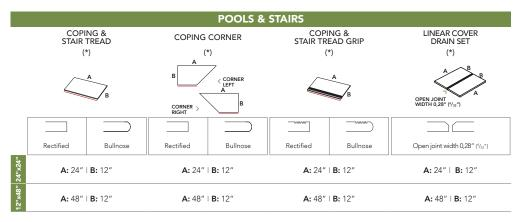
LEARN MORE ABOUT





QUARTZITE DESIGN PROJECT

COLORED BODY PORCELAIN PAVERS - Rectified Monocaliber



POOLS & STAIRS						WALL COVERS		
	L SHAPE	L SHAPE 45°	L SHAPE 2 SIDE	RISER		COVER	END COVER	
	MITERED EDGE (*)	CORNER (*)	CORNER CLOSURE (*)	(*)		(*)	(*)	
		B A	A	BA		В	B	
		B CORNER LEFT BIGHT	B CLOSURE LEFT RIGHT B			Undecorated border and dripstone	Undecorated border and dripstone	
24"x24"	A: 24" B: 12"	A: 24" B: 12"	A: 24" B: 12"	A: 24" B: 8"	24"x24"	A: 24" B: 12"	A: 24" B: 12"	
12"x48"	-	-	-	A: 48" B: 6"	12"x48"	-	-	

(*) Available in standard version (with undecorated borders).



QUARTZITE **DESIGN PROJECT**

COLORED BODY PORCELAIN PAVERS - Rectified Monocaliber



Module % 24"x48" = 409 24"x24" = 209 MIX = 40% **

M.P.D. BIG TWO*



Module % 24"x48" = 50% MIX = 50% **

M.P.D. BIG THREE*



Module % 24"x48" = 40% 24"x24" = 20% MIX = 40% **

M.P.D. BIG FOUR*



Module % 24"x48" = 28,6% 24"x24" = 14,3% MIX = 57,1% **



Module % 24"x24" = 33% MIX = 67% **

M.P.D. BIG SIX*

Module % 24"x24" = 45% 12"x12" = 11% MIX = 44% **

Module % 24"x24" = 31% 12"x12" = 8% MIX = 61% **

Module % 24"x24" = 40% 12"x12" = 7% MIX = 53% **

M.P.D. BIG EIGHT*

M.P.D. BIG SEVEN*



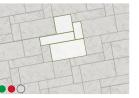






Module % 24"x48" = 31% 12"x48" = 15% 24"x24" = 31% 12"x24" = 15% 12"x12" = 8%

M.P.D. BIG TWELVE*





Module % 24"x48" = 58% 12"x48" = 14% 24"x24" = 14% 12"x24" = 7% 12"x12" = 7%

M.P.D. BIG TEN*



Module % 24"x48" = 58% 12"x48" = 14% 24"x24" = 14% 12"x24" = 14%

M.P.D. BIG ELEVEN*





Module % 24"×48" = 22% 12"×48" = 45% 24"×24" = 22% 12"×24" = 11%

M.P.D. BIG THIRTEEN*



Module % 24"x48" = 62% 12"x48" = 30% 12"x12" = 8%

M.P.D. BIG FOURTEEN*



Module % 24"x48" = 67% 12"x48" = 33%

M.P.D. BIG FIFTEEN*



M.P.D. BIG SIXTEEN*



Module % 24"×48" = 31% 24"×24" = 31% 12"×24" = 23% 12"×12" = 15%



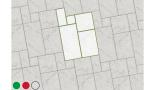
Module % 24"x48" = 33,5% 12"x48" = 33,5% 24"x24" = 17% 12"x24" = 8% 12"×12" = 8%

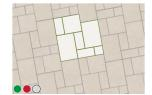
M.P.D. BIG EIGHTEEN*



Module % 24"x48" = 50% 12"x48" = 50%

M.P.D. BIG NINETEEN*





Module % 24"x24" = 18% 12"x12" = 4% MIX = 78% **





Module % 12"x24" = 67% 12"x12" = 33%

M.P.D. SMALL TWO*



Module % 12"x24" = 80% 12"x12" = 20%

M.P.D. SMALL THREE*









Module % 24"x24" = 67% 12"x24" = 33%



Module % 24"x24" = 57% 12"x24" = 29% 12"x12" = 14%

M.P.D. SMALL SIX*








Module % 24"x24" = 57% 12"x24" = 29% 12"x12" = 14%

M.P.D. SMALL EIGHT



Module % 24"x24" = 44% 12"x24" = 45% 12"x12" = 11%



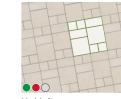




M.P.D. MULTI PATTERN DESIGN







M.P.D. SMALL NINE*

Module % 24"x24" = 50% 12"x24" = 25% 12"x12" = 25%



M.P.D. SMALL TEN*



Module % 12"x24" = 75% 12"x12" = 25%

M.P.D. SMALL SEVEN*

- Modular products with 6 mm joint (approx 1/4"). NOTE: The 24"x36" and 12"x24"
- sizes (MIX) are palletized together on the same single pallet containing the correct percentages of each size.







Available colors

- Arctic White African Beige
- Star Grey

DESIGN

NUANDMARK CERAMICS

QUARTZITE **DESIGN PROJECT**

COLORED BODY PORCELAIN PAVERS - Rectified Monocaliber

A TRIBUTE TO ONE OF THE MOST AUTHENTIC AND ICONIC STONES.

QDP, Quartzite Design Project, represents our tribute to the Quartzite natural stone. A stone deeply and widely used in architecture and now reinterpreted and proposed in porcelain, for 360° application whether in residential or commercial areas, for both indoor and outdoor, and for floors and walls.

With its **contemporary interpretation** of the granular texture of the guartzite stone, Quartzite **Design Project** is ideal for **outdoor spaces** thanks to the Porcelain Pavers, Porcelain Veneers and Porcelain Grip Tiles offering.

But **exterior** is not the only possible application. In fact, **QDP** is perfect for **indoor** or In&Out transitional applications too. thanks to the **Porcelain Tiles** offering, belonging to our **Explore collection** and available in 9mm thickness.

Quartzite Design Project is a stone effect with a strong character and chromatic **richness** that celebrates all the beauty of this superior natural look architectural stone.

THE QUARTZITE WORLD IN YOUR HAND.

Quartzite Design Project offers endless **possibilities** to every project, thanks to its broad selection of surfaces, sizes and thicknesses

The project is composed and designe to fit every surface with unquestionable appeal, and embraces 4 different product categories:



Porcelain Pavers: 3 colors, available in 20mm thickness within Frontier20 range, ideal for 360° outdoor applications with outstanding technical performances and a wide size offering from 12"x12" to 24"x48".

Porcelain Veneers: 4 color proposal to decorate every wall both indoor or outdoor with the same authentic and rich look of the best natural quartzite stones, by blending he **tradition of the veneers.** a modern **Urban** edgestone shape and the remarkable performance of porcelain.

Porcelain Grip Tiles: 4 colors offered in 9mm thickness that fits every outdoor installation over concrete or indoor application, wherever an outstanding slip resistance is needed.

Porcelain Tiles: 5 colors in 9mm, ranging from 12"x24" to 24"x48" size, to complete your project by transitioning the same quartzite look either on every outdoor or indoor wall no matter in commercial or residential applications, for both floor and wall.

FRONTIER20

COLORED BODY PORCELAIN PAVERS - Rectified Monocaliber

ARCTIC WHITE





Available sizes 🖨 🥌 12"x12" € 24"×24" 12"×24" € 24″x36″♦ 24"x48" 12"x48"

STAR GREY




Available sizes





Available sizes





ŧ		 24″x36″♦	24"x24"	_	12"x12" 4"	
24″x48″	12″x48	3″				

PORCELAIN PAVERS - 20mm thickness



COLORED BODY PORCELAIN VENEERS - Rectified Monocaliber

URBAN LEDGESTONE

VOLCANIC BLACK

ORNER •• SMART CORNER ••

V2

EXPLORE ARCTIC WHITE GRIP



Available size





Available size



The color of tiles printed in this catalog may differ from actual tiles. Tile color reproductions in this catalog are representative only. Slight tone and shade variations are inherent in porcelain tiles. Before selecting a color, we recommend that you contact your local representative, who will provide you with a sample piece of the requested tile. This porcelain tile product is manufactured with a V2 shade variation. Remember that the amount of color as well as the texture of each piece may vary from tile to tile. Inspect the product immediately upon delivery and select tiles from many boxes during installation to minimize and blend any possible color difference.

12"x24"







V1 UNIFORM APPEARANCE

Color Shading

V2 SLIGHT VARIATION

V3 MODERATE VARIATION V4 SUBSTANTIAL VARIATION



GRIP TILES

COLORED BODY PORCELAIN GRIP TILES ectified Monocaliber

₹0.35″

₹9mm



₹0.35″

₹9mm

Available size



EXPLORE STAR GREY GRIP



EXPLORE EVEREST DARK GRIP





COORDINATED PORCELAIN TILES

FOR IN&OUT APPLICATIONS AND OUTDOOR WALLS

	Explore Arctic White	Explore African Beige	Explore Star Grey	Explore Everest Dark	Explore Volcanic Black
24″x48″ MATT ₹ 0.35″ / 9 mm	•	•	•		
24″x24″ MATT ₹ 0.35″	•	•	•		
12"x24" MATT ¥ 0.35″	•	•	•	•	•
12″x12″ MOSAIC A ★ 0.35″	•	•	•		
12″x10″ MOSAIC D ¥ 0.35″	•	•	•		
3″x24″ bullnose	•	•	•	•	•
6"x12" cove base	Vision Color Star White	Vision Dove	Vision Concrete	Vision Concrete	Vision Concrete

